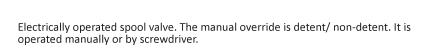
Series 86-MV-5-14



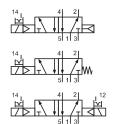
Technical details

Connection	pressure inlets G1/4, exhausts G1/8					
Temperature range	-10°C +70°C					
Medium	Filtered, oil-free and dried compressed air according to ISO 8573-1:2010, Class 7:2:4, instrument air, free of aggressive additives. Alternatively the pressure dew point must be at least 10°C below lowest occurring ambient temperature.					
Materials	Body: Al (anodized), plastic, seals: NBR, inner parts: Al, steel and plastic					
Protection	IP 65 according to EN 60529					





5/2-way valves



86-MV-5-14-510-xxx 5/2-way, single solenoid, air spring

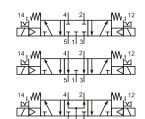
return

86-MV-5-14-511-xxx 5/2-way, single solenoid, mechanical

spring return

86-MV-5-14-520-xxx 5/2-way, double solenoid

5/3-way valves



86-MV-5-14-530-xxx 5/3-way, center position closed

86-MV-5-14-533-xxx 5/3-way, center position exhausted

86-MV-5-14-534-xxx 5/3-way, center position pressurized

Please complete: xxx = electrical option

Electrical options

Nominal voltage	Power consumption	Specifics	Plug connection*1	-xxx Manual override on same side of ports 2 and 4
24 V DC	3 W		Form B industrial norm	-M42
220 V AC	3.5 VA		Form B industrial norm	-M57

^{*1} Plug socket with integrated LED are part of delivery

Technical data

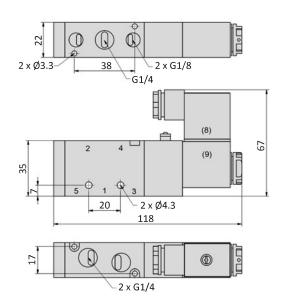
Model-no.:	86-MV-5-14-510	86-MV-5-14-511	86-MV-5-14-520	86-MV-5-14-530	86-MV-5-14-533	86-MV-5-14-534
Operating pressure (bar)	1.58	1.58	1.58	1.58	1.58	1.58
Nominal size (mm)	4.5	4.5	4.5	4	4	4
Flow rate (NI/min)	870	870	870	650	650	650
Response time (ms) at 6 bar	20	20	20	20	20	20
Weight (kg)	0.208	0.208	0.318	0.358	0.358	0.358





Dimensions

86-MV-5-14-510, 86-MV-5-14-511

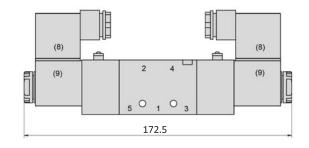


1 = pressure inlet 2,4 = outlets

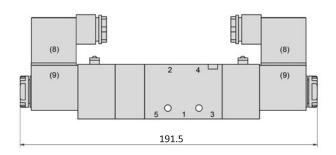
3,5 = exhausts

Plug socket can be repositioned by 180°. Solenoid coil can be repositioned by $4 \times 90^{\circ}$.

86-MV-5-14-520



86-MV-5-14-53x



Accessories







Manifolds: page 26